


Functional elegance in nursing care



## sentida Universal low nursing beds





### Safety and comfort in perfection

sentida - universal low nursing beds

Falling is one of the greatest risks for the physical health and psychological well-being of elderly people. For this reason, systematic fall prevention is of crucial importance in care for the elderly, making it an important quality feature of a nursing home. The consequences of falls are often very serious for elderly people and, in the worst case, even irreversible.

The fear of further falls is one of the most common psychological consequences, leading to limited physical activity, a loss of self-confidence and social isolation. With the sentida range of low nursing beds, wissner-bosserhoff has achieved a consequent and above all uncompromising implementation of the requirements of modern nursing care: Maximum safety hand in hand with a cozy design.

Innovative solutions such as the 3-stop strategy and the patented SafeFree® side guard concept reduce falls as well as the consequences associated with them and set standards in terms of safety, mobility, height adjustability and coziness.

# million falls of elderly

people per year:

Almost one third of people aged 65 and above, as well as 50% of those aged 80 and above fall at least once a year.

In Germany alone, there are about 5 million cases of elderly people falling each year.

(Source: "Gesundheit und Krankheit im Alter" (= health and illness in old age). Publisher: Karin Böhm, Federal Statistical Office of Germ / Clemens Tesch-Römer, German Centre of Gerontolog Thomas Ziese, Robert Koch Institute. Berlin 2009)



# Prevention with sentida low nursing beds

for use
in institutions with
high standards of universal
care close to the ground:
Nursing homes and
homes for the elderly,
are resorts, palliative wards,
lementia and geriatric wards
and rehabilitation
institutions.

wissner-bosserhoff | sentida



### sentida Portfolio

The entry model The mobile one





The flexible one



50 mm double castors, completely covered

by cozy undercarriage cladding



The extra mobile one

Model sentida 1 Movability In low position At every bed height Castors Two fixed castors at the foot end Four 50 or 75 mm castors Two 100 mm castors at the head end at the foot end double castors Two 100 or 160 mm castors at the head end fixed castors Braking capacity Electric braking with handset Electric brake with handset foot-end brake bar Safe working load 225 kg 225 kg Height adjustment 25-80 cm 25-80 cm

225 kg 25-80 cm

sentida 4 At every bed height 50 or 75 mm double castors Head-end and foot-end brake bar

One pedal brake for each axle with 2-castor central braking system 27-80 cm

sentida 5

At every bed height

sentida 6

At every bed height

100, 125 or 150 mm easy-roll castors or 125 mm double or design castors

Foot-end brake bar with 4-castor central braking system



27-80 cm with 100 mm easy-roll castors 29,5-82,5 cm with 125 mm easy-roll castors with 125 mm double or design castors 28-81 cm 32-85 cm with 150 mm easy-roll castors









### Benefits at a glance



Protection and mobility without FDM* SafeFree® – the patented side guard concept	12 - 13
Safety by day and night SafeSense® – the intelligent bed-exit sensor system	14 - 15
Safe nursing care, mobilization and sleep 3-stop strategy	16
Flexible and time-saving 3 bed lengths that can be adjusted without tools	17
Effective bedsore prevention  Double retraction   3 patient surfaces to choose from	18 - 19
Intuitive operation Clearly structured and ergonomic	20 - 21
Energy efficiency and stability Thanks to innovative drive concept	22 - 23
We think ahead memoriana   Room concept for dementia patients	24 - 25
Additional options  Design I Colors and decors I Features and accessories	1.26



### Protection and mobility without FDM\*

SafeFree® the patented side guard concept

The SafeFree® divided side guard system is patented and voluntarily certified. The technology has been tested in practice more than 500,000 times. You can lower the space-saving side guards quickly in only 2 seconds and individually adjust them to four heights, depending on the care situation and size of the resident.

### No protection needed



Lowered, the divided side guards look homely and provide unhindered access to the resident for daily routine nursing tasks. No need to take off and store accessories that are in the way, such as a middle post or fixed side guards.

#### 3/4 protection (no FDM\*)



Creates a deliberate bed egress gap at the foot end to reduce freedom-depriving measures (FDM) while at the same time maintaining a high safety standard.

### Soft protection (no FDM\*)



For safety at night, it is often sufficient to combine the low position of the bed with the first height level of the head-end side guard. This avoids unnecessary barriers and effectively reduces the risk of falls on the long term. The resident can orient himself without being restricted.

### Full protection (FDM\*) for mattresses up



The highest position provides comprehensive protection of the resident. The distance between the two parts of the side guards is minimal, making them just as safe as a continuous side guard and exceeding the requirements of the standard IEC 60601-2-52. It is not necessary to stock up on accessories to close a central gap when using an abdominal belt for restraint.



If you use a thicker mattress, you can raise the side guards by an additional 6 cm.

#### Safe mobilization

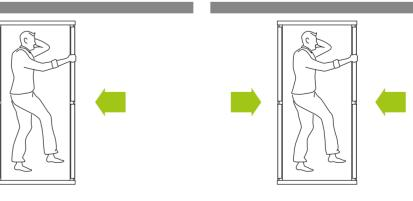
Divided side guards are very useful for effective mobilization, as they are easy to grab and clasp. They can be used as a safe standing-up aid and verifiably support the resident's mobility.






### All-round access for nursing tasks = with 4 divided side guards

- · Flexible use of the bed for standard care, even in limited spaces
- · Flexible access from both sides of the bed in case of increased need for care
- Flexible use of the bed for bed egress on the left or right side to mobilize the resident
- · Avoiding follow-up costs for upgrading divided side guards



Standard nursing access from one side is sufficient

wissner-bosserhoff | sentida



Increased need for care access from both sides needed



### More safety due to smaller central gap\* < 60 mm





Videos on the side guard concept



### Safety by day and night

SafeSense® – the intelligent bed exit sensor system

wissner-bosserhoff, your reliable partner for the reduction of freedom-depriving measures (FDM): With SafeSense®, wissner-bosserhoff presents an intelligent assistance sensor system, which reliably helps reducing freedom-depriving measures day and night. It is equipped with an automatic night light, which is activated when the resident leaves the bed and is deactivated when the resident is back in bed again. SafeSense® is compatible with standard nurse call systems and can be retrofitted to wissner-bosserhoff nursing home beds manufactured in 2002 or later





less freedomdepriving measures (FDM)

### Automatic night light

- · Night light is automatically switched on when the resident leaves the bed
- · Night light is switched off again as soon as the resident is back in bed

### Individual alarm system

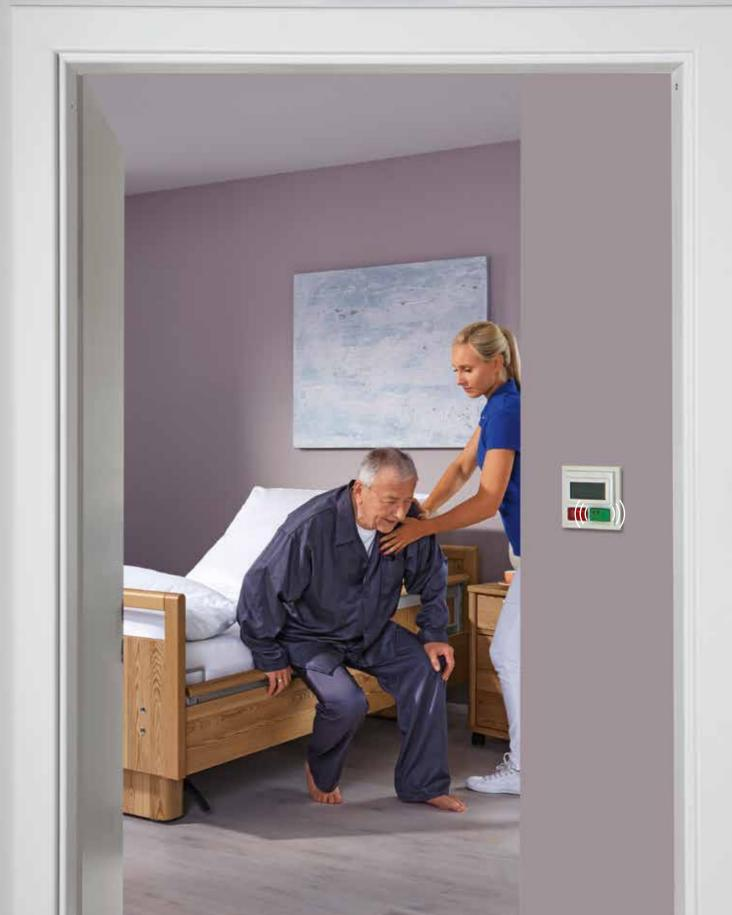
- · Freely adjustable immediate alarm from 0 seconds to 30 minutes
- · Adaptation to the resident's mobility



### Integrated or available as retrofit kit

- Accessory option for current WIBO nursing home beds
- Retrofit kit for electrical WIBO nursing home beds manufactured in 2002 or later
- · Available with cable or wireless





wissner-bosserhoff | sentida

### Safe nursing care, mobilization and sleep

3-stop strategy

The IVS intelligent verticalization system not only features a great height adjustment range of 27 to 80 cm, but due to its integrated control sensors also prevents collisions when setting the bed to the comfort seating position. This becomes an indispensable advantage, especially when combined with the bed extension to 220 cm.

### 80 cm

Optimal nursing position



41 cm\*

Safe mobilization at chair height

Fall prevention during sleeping phases



27 cm\*



### Flexible and time-saving

3 bed lengths that can be adjusted without tools

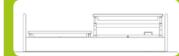
All standard wissner-bosserhoff nursing home beds are equipped with an integrated bed extension. With the express bed extension (see image below/option), sentida - with divided side guards - can be adjusted flexibly and without tools to different bed lengths.

The requirements of the standard IEC 60601-2-52 are complied with in each configuration.

### 200 cm

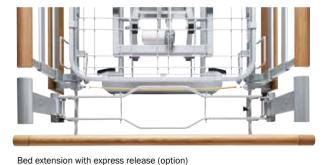


### 210 cm









wissner-bosserhoff | sentida

IVS - intelligent

verticalization

system

### Effective bedsore prevention

### Double retraction | 3 patient surfaces to choose from

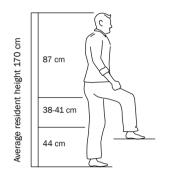
### Patient surface ergonomics

The ergonomic division of the patient surface helps prevent pressure and therefore contributes to pressure ulcer reduction. The dimensions of the 4-part patient surface of wissner-bosserhoff nursing home beds are based on findings from anthropometrics, i.e. on the average size and height of a person.

On the basis of professor Eigler's findings, it can be seen that the backrest area should be at least 80 cm long in order to effectively support the cervical spine.

An additional reduction of pressure can be reached with the BiNetic patient surface for patients with above-average height due to its

integrated bed extension. The patient surface can be extended to 220 cm either temporarily and without tools using the express bed extension, or permanently with the bed extension set, preventing the legs from bumping on the



Anthropometry according to Prof. Eigler \*




BiNetic patient surface 200 cm (long backrest)

### Patient surface modularity

You can choose between 3 different patient surface options:

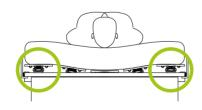
- 01 The wire mesh patient surface Aero ensures good aeration.
- 02 The synthetic mats of the Easyclean patient surface are especially easy to clean.
- 03 The comfort patient surface with its 55 spring elements not only promotes bedding comfort but also makes a valuable contribution to pressure ulcer prevention.

In general, the patient surface partitions can be easily removed and cleaned.









Comfort patient surface with 55 spring elements



Detail comfort patient surface

#### Effectiveness of double retraction confirmed\*

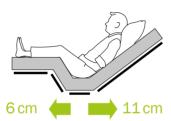
For years now, wissner-bosserhoff has been pursuing a practicable concept for reducing the risk of pressure ulcers: The double retraction as a component of the BiNetic patient surface. With the double retraction, not only the backrest but also the leg rest is located further apart from the seat section, so that

the surface is enlarged.


Today, results from pressure measurements (thermal imaging) clearly show that there is less pressure with double retraction than with single retraction and significantly less pressure than with the standard patient surface.



### WIBO patient surface with notable relief



Double retraction = pressure ulcer prevention




Thermal image of a BiNetic patient surface



### Standard patient surface without relief



Single retraction = risk of pressure ulcer



Thermal image of a standard patient surface

Up to

### million people

in Germany have chronic wounds such as bedsores. Not least due to the demographic change, elderly people suffer from chronic wounds particularly often. The risk for people over 90 is at more than 11 %.

Pressure ulcers are very unpleasant and straining for residents. Therapies usually take several weeks or months and may often cause further discomfort.

Source: RVMed 2012 study

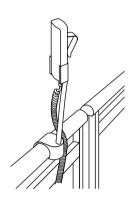


### Intuitive operation

### Even more straightforward and ergonomic

Already at first glance, the handset of the sentida nursing home beds impresses with its clarity and ergonomic form: fewer buttons and large symbols ensure that operation can be learned intuitively.

The pre-selection function makes the handset single fault safe – triggering a function by accidentally pressing a key is not possible.



The handset is easy to reach for both the resident and staff at all times (accessory handset holder, model No. 10-0419 and 10-0421)



Backrest adjustment

Auto contour

Height adjustment

Up

Automatic comfort seating

Automatic positioning





Video tutorial, also at: www.wi-bo.com/de/Ueberuns/Anleitungsvideos The automatic positions of sentida, adjustable at the push of a button, increase comfort when lying in bed and support pressure ulcer prevention for the benefit of the resident while reducing the strain on nursing staff.

### Watching television, reading or eating breakfast in bed with automatic comfort seating

The automatic comfort seating brings the bed into a pre-selected seating position for watching TV and reading comfortably, for eating or communicating at eye level.

Mobilization using the lifter is effectively supported in this position. In addition, this position facilitates breathing and digestion. It trains spatial orientation and stimulates circulation for residents confined to bed. The double retraction provides additional relief of pressure in the sacral area.



### 3 safety levels

The locking function is integrated into the back of the handset, meaning that you do not have to look for a control box at the patient surface panel or bend down.

The three handset modes can be selected with a non-magnetic key:

#### Care mode:

All selection buttons are unlocked.

#### Locking mode:

All functions of the handset are locked.

### Resident mode:

The resident can use the upper three buttons.











levels (magnet-free)

# Bedsore prevention and keeping heels free with automatic positioning

The preset legs up position promotes decongestion with venous diseases and at the same time supports pressure ulcer prevention. The Semi-Fowler 30° position with knee lifting guarantees a reduced decubitus risk\* thanks to a favorable weight distribution in the sacral region, which is especially at risk of developing pressure ulcers.



Wissner-bosserhoff | sentida wissner-bosserhoff | sentida sentida wissner-bosserhoff | sentida

### Energy efficiency and stability

### Thanks to innovative drive concept

With the new motor, the sentida 5 and 6 nursing home beds are even more user-friendly, stable and energy-efficient. The integrated LED technology, energy-saving features and low-maintenance design are vital requirements for the cost-effective operation of a nursing home.



### Even more user-friendly

The new sentida 5 | 6 is equipped with an LED bedside light connection integrated in the motor. You only need one single cable from the bed to the power supply.

The LED light can also be switched on and off using the handset. You can now also watch video tutorials on how to operate the bed by scanning the QR code on the bed.



Video tutorial, also at: www.wi-bo.com/de/Ueberuns/Anleitungsvideos

#### Stable and safe

The new motor is especially powerful. It's performance is especially impressive under high load. It has a safe working load of up to 270 kg (sentida 5 | 6) and is suitable for a maximum resident weight of up to 235/255 kg (depending on the accessories used).



### Economical and energy-efficient

With continuously increasing electricity prices, energy efficiency is an increasingly important factor. With an extremely low stand-by consumption of only 0.5 W, the new motor is especially economical. A clever cable management reduces wear and tear. The power cable can be exchanged separately, causing less storage costs.



The following calculation example demonstrates how the stand-by consumption of nursing home beds can influence the costs:

Product	Stand-by operation	Electricity costs over the course of 15 years*
The NEW sentida	0.5 W	€1,950
Bed A	3.76 W	€15,345
Bed B	2.5 W	€10,200
Bed C		€6,900
*Example: Institution with 100 beds		

### soluna

### Designer reading light

The elegant shape of the partially translucent lampshade stands out as a special design element of soluna lights. Equipped with a swivel arm, you can precisely direct the light towards the object to be illuminated and it blends in harmoniously with the nursing home beds' ergonomics. Benefits of using LEDs: a long life, low energy consumption, no heat and absolutely safe operation.





With its variable light head and the individually adjustable light focus, soluna is ideal both as a reading light and bedside light.



soluna with undulating lampshade



soluna with smooth lampshade

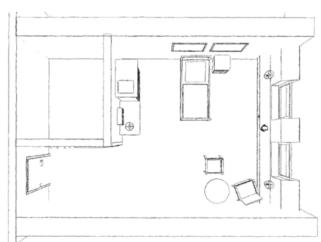


# 100

## different causes

Dementia can have
up to 100
different causes.
As complex as the causes
and triggers of dementia
is the course of the illness,
which may differ from
resident to resident.

Source: www.bmg.bund.de German Federal Ministry for Healtl



For more detailed information on the dementia room concept, have a look at the separate memoriana brochure or contact us by e-mail: info@wi-bo.de



### We think ahead

### memoriana | Room concept for dementia patients

Adequately taking care of people with dementia is a particular challenge for nursing staff and relatives. In cooperation with dementia experts from Great Britain and Germany, wissner-bosserhoff has developed a room concept especially for dementia patients. Specifically adapted to the needs of the patient, the new concept offers a considerable reduction in the strain on those providing care. The focus of the development includes three targets for the care of residents with dementia:



### Improving orientation

The resident is offered reference points for orientation in time and space, as well as colored orientation aids. The targeted integration of colors, forms and objects helps in terms of spatial orientation – worries and frustrations are



### Increasing independence

The more independently the resident can mov in his surroundings, the less strain on the nursing staff. Functional furnishing elements such a handrails and open storage areas promote the dementia patients' mobility and independence Other areas of the room are, however, only accessible to those providing care.




### Maximizing safety

nove Resident safety is of utmost importance. Low nursing beds with side guards, handrails or furniture and walls as well as visual orientation aids provide the person diagnosed with demendence. tia a maximum level of safety without feeling only restrained.



### Design | head / foot sections

## Colors | décors\*









### Color combination memoriana

Combination option 1

Lining Havana cherry

Beech Natural (R24015)



Corpus Havana cherry

Lining cacao

Combination option 2

Beech (R24034)



Combination option 3

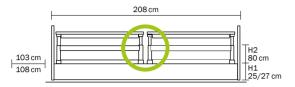
Cherry (R42002)

Corpus Pinie Suomi Grey Lining Pinie Suomi Brown

wissner-bosserhoff | sentida wissner-bosserhoff | sentida \*Some décors available at extra charge.

### Furnishings and accessories

#### **Dimensions**



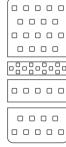
sentida with divided (10) side guards, without gap Outer dimensions: L = 208 cm, W = 103/108 cm Mattress dimensions: L = 200 cm, W = 87 cm H1 25/27 cm (low position), H2 80 cm (highest position)

# 101 cm

sentida with continuous 2-part 09 side guard with trigger release


#### Patient surfaces







EasyClean



#### Bed extensions



Temporary bed extension divided 10 side guard (standard)

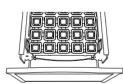


Permanent bed extension divided 10 side guard (optional)



Standard | Aero

Permanent bed extension 09 side guard (optional)



Bed extension with express release (optional)



10-0570 / 10-0580 Protector for bed extension by 20 cm (optional)

### **Options**



Vertical wall stopper castors



3D horizontal and vertical wall stopper castors



CPR release on the backrest

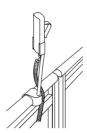


Plug & play use of the handset on one or both sides of the bed

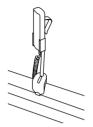


Underbed light (switchable)

#### Accessories



10-0419 Handset holder for divided side guards 10-0421 Handset holder, short



10-0422 Accessories and handset holder for continuous side guards 10-0421 holder, short



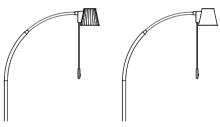
10-0424 Accessories and handset holder for attachment to side panel 50-0164 urine bag holder (no picture)



10-0534 Transport handle EasyMove



10-0715 Standing-up aid for 09 side guards as well as 3/4 side guards



50-0237 soluna LED lamp with power supply unit 50-0550 soluna LED lamp without power supply unit 50-0547 soluna LED light with smooth lampshade without power supply unit

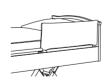


50-0206 Fall mat width 90 x length 200 cm, height approx. 4.5 cm

Integrated design linen holder

side guards and A-kk design)

Compatible with all beds (except 09 3-part



50-0174 Cushioning for divided 10 side guards

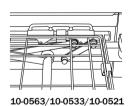
10-0719

Linen holder,

compatible with all bed types



50-0338 Cushioning for 09 two-part side guards



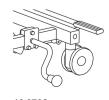
Segufix holder







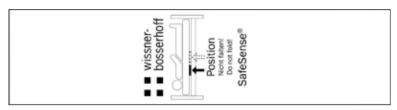
10-0707 Head end wall spacers, short (for sentida 5 + 6 only)



Side-mounted wall spacer, short (for sentida 5 + 6 only)

### Accessories – SafeSense® bed exit system

### SafeSense® sensor mat 2



#### 02-000876

SafeSense® sensor mat 2 80 x 20 cm


#### SafeSense® Bed-Exit-Box 2



#### 04-1851

Digital bed exit box 2 cable or wireless version

#### SafeSense® connection kit



#### 04-1508

Adapter cable with on/off switch and suitable plug for connection to the nurse call system (customer-specific) for the cable and wireless version



#### 04-1608

Adapter cable without on/off switch with suitable plug to connect to the nurse call system (customer-specific) for the cable and wireless version

### Our certificates – your safety

wissner-bosserhoff voluntarily has its production processes and management regularly audited by the TÜV. The company is certified in accordance with the regulations of the standard DIN EN ISO 9001:2008 for quality management systems as well as DIN EN ISO 13485:2003+AC:2007 for the manufacture of medical devices.











ISO 9001:2008

CB certificate

EN ISO 13485:2012

ISO 14001:2004

ISO 50001:2011

Inspection label for product certification and auditing





Certificate for side guards

### Design

wissner-bosserhoff places great emphasis on design. Not only do our products combine functionality and high-quality workmanship but also design at the highest level. They feature a high level of functionality and cozy design as well as convenient usability and ergonomics. Having won several prestigious design awards, sentida is now among the most important nursing home bed series on the international market.

























Members of LINET Group

#### wissner-bosserhoff GmbH

Hauptstraße 4-6 | 58739 Wickede (Ruhr) | Germany

Phone: +49(0)2377.784-0 | Fax: -163 | info@wi-bo.de | www.wi-bo.de





